

#### VRINDA HOMES PRIVATE LIMITED

**Site Address:** Greater Noida - West Gautam Buddh Nagar, U.P. - 201 306

⊕ vrindagroup.in



Site Location QR Code



A Place too Luxurious.



A Location too Superior.

3 & 4 BHK, Luxurious Homes



2 Exclusive Towers

374 Luxury Apartments

1 Club on Terrace

1 Club on Podium

Mandir

3 & 4 BHK

Mini Theatre

# Two towers where grandeur is a habit

At 32 and 30 stories respectively, the SKY Tower and STAR Tower introduce you to new levels of luxurious living. Together, they host only 374 elegant apartments, granting families an exclusive sense of privacy amidst approx 3 acres of world class amenities and a serene landscape.

A New Address A New Perspective











## VISUAL SPLENDOR, A VAST EXPANSE OF SKY

From lush open spaces to elegant exteriors & interiors, Vrinda Group presenting both a home and a lifestyle, a world of its own within the location.

Landscaped gardens, a state-of-the-art clubhouse and outdoor/indoor recreation amenities facilitate a healthy lifestyle.



### An Exquisite Lifestyle

**Vrinda Group** project has a majestic look that is sure to impress even the most discerning eyes and will give you a truly majestic feel with its best-class facilities.

ENTRANCE LOBSY WAITING LOUNGE



ROAD SIDE VIEW




# PODIUMINSIDE VIEW

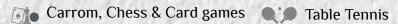


PODIUM CLUB



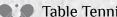
### CLUBENTRANCE





Reading Room

Billiards



**H** Gymnasium on Terrace



Separate pool for kids




Roof Top-Open to Sky Aerobics & Yoga Center

Poolside Party Area

Wide open Sun Deck

**Swimming Pool** 



# ROOFTOP CLUB

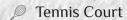




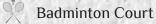
### MUNICIPARIE



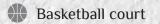
### SPORTS ACTIVITIES



**Skating ring** 



Kids play area



Pathway jogging track



Cricket pitch



### MANDIR

Ampi-Theatre

• Central lawn

Yoga meditation lawn

Entry Plaza tower drop off

Tensile Canopies

Gazebo

Reflexology path

Mound & Sculpture



The SOUL needs more space than the body.







Let your mind bask in serenity



The Soul feels at home when you have your own space. A place that's truly yours.

The Soul demands spaciousness – to live in grandeur – like one would in a luxurious apartment.

Simply stepping out takes you to a world of relaxation, where you can enjoy a delightful conversation and laughter in the company of those closest to you.



### PEACE OF MIND IS A STATE OF MIND





Redefining Tranquility

















# SPECIFICATIONS within the apartments

















All specifications, design, layout images, conditions are only indicative and some of these can be changed at the discretion of the builder/architect/authority. These are purely conceptual no legal offerings. Applicant/Allotee shall not have any right to raise objection in this regard. The Dimension are rounded of to nearest lnch. 1 sq. mtr. = 10.764 sq. ft., 304.8 mm = 1'-0".

#### **STRUCTURE**

Earthquake resistant frame structure with shear walls and all internal and external walls are of RCC (no brickwork and plaster) using international construction technology designed by experienced structural engineers and proof checked by reputed engineering college.

#### **FLOORING**

- Digital vitrified tiles (600 x 1200 mm) in living, dining, kitchen and entrance lobby.
- Wooden Flooring in Master Bed Room.
- Digital vitrified tiles (600 x 600 mm) in all bedrooms.
- Ceramics tiles (300 x 300 mm) in toilet and balconies.

#### WALLS, CEILING & WOODWORK

- **Designer** False ceiling in corners of living room.
- POP/Gypsum plaster finish walls with OBD in pleasing shades.
- Wardrobe (laminated partical boards): one in all bedrooms.

#### KITCHEN

- Modular kitchen with accessories and granite working top along with stainless steel sink with drain board.
- Individual **RO** water unit 1 No. having storage capacity of 8 ltr.
- Ceramics tiles on 600 mm dado above working platform and 1450 mm from floor on remaining walls.

#### DOOR AND WINDOW

- Outer doors and windows aluminium powder coated/UPVC of 2100 mm height.
- Internal wooden frames made of Marandi or equivalent wood.
- All **door** shutters are both side veneer laminated flush shutters of **2400 mm height**.
- All Wooden door Fittings in Godrej, IPSA, Doorset or equivalent.

#### SAFETY AND SECURITY

- · Video phone on main door.
- Provision of optical fibre network, video surveillance system with CCTV cameras on boundary, entrance lobbies and main gate.
- Fire prevention, suppression, detection and alarm system as per fire norms.
- Intercom in all bedroom

#### MASTER + OTHER TOILET

- Plumbing done with Prince/Supreme/or equivalent CPVC/PVC Pipe.
- Wall-mounted EWC. Make Hindware/Perrywear or equivalent.
- Washbasin Vanity.
- Provision of Looking Mirror and light.
- Shower area separated by fixed glass.
- · Jaguar, Somany, Hindware, Supreme or equivalent CP fitting.
- Wall tiles (300 x 600 mm) up to ceiling height.

#### **ELECTRICAL**

- Adequate point in wall and ceiling.
- ISI marked copper wire in PVC conduits with MCB. Modular switches, Conduits for DTH connection.
- Intercom facilities for communication with lobby, main gate and other apartments.
- Only provision for split AC points in all bedrooms and drawing room.
- 100% Power Back-up in Common Area

#### WATER CONSERVATION

- · Rain water harvesting.
- Efficient low flow plumbing fixtures.
- Reuse of STP water for flushing and landscape to minimise potable or ground water usage.

#### **ENERGY EFFICIENCY**

LED based lighting in common areas.

#### **WASTE MANAGEMENT**

- · Multi-colors bins for waste segregation at source.
- Organic waste composter on site for composting.

#### **BALCONY**

• All Balcony S.S. Railing 304 Grade with Toughened Glass

#### LIFTS

• 3/4, Spacious decorative lifts in all Towers. (Otis, Kone, Fujitec, Schindler, Mitsubishi & Johnson or Equivalent)

#### Site Layout Plan



#### SALEABLE AREA: 1298 SQ.FT.

(Carpet Area: 764.34 sq.ft. • Balcony Area: 202.15 sq.ft. Built-up Area: 1030.87 sq.ft. • Common Area: 267.13 sq.ft. External Wall & Column Area: 64.37 sq.ft.)



Cluster Plan
3 BHK Unit (4 No.)





All specifications, design, layout images, conditions are only indicative and some of these can be changed at the discretion of the builder/architect/authority. These are purely conceptual no legal offerings. Applicant/Allotee shall not have any right to raise objection in this regard. The Dimension are rounded of to nearest Inch. 1 sq. mtr. = 10.764 sq. ft., 304.8 mm = 1'-0".

All specifications, design, layout images, conditions are only indicative and some of these can be changed at the discretion of the builder/architect/authority. These are purely conceptual no legal offerings. Applicant/Allotee shall not have any right to raise objection in this regard. The Dimension are rounded of to nearest lnch. 1 sq. mtr. = 10.764 sq. ft., 304.8 mm = 1'-0".

#### 3 BHK UNIT

### BALCONY 1800 WIDE 6'-0" BALCONY 1500 WIDE 5'-0" (8'-0" X 5'-0") BEDROOM 2 4270 X 3350 (14'-0" X 11'-0" LIVING TOILET 2430 X 1525 (8'-0" X 5'-0") 3045 X 4735 (10'-0" X 15'-6") 3125X 2200 10'-3" X 7'-3" BALCONY 1800 WIDE 6'-0" • 3 BEDROOM • LIVING / DINING • KITCHEN 3050 X 3350 10'-0" x 11'-0" • 3 TOILET • 4 BALCONY

#### SALEABLE AREA: 1698 SQ.FT.

(Carpet Area: 970.81 sq.ft. • Balcony Area: 268.24 sq.ft. Built-up Area: 1333.44 sq.ft. • Common Area: 364.56 sq.ft. External Wall & Column Area: 94.40 sq.ft.)



Cluster Plan 3 BHK Unit (4 No.)

#### SALEABLE AREA: 2018 SQ.FT.

(Carpet Area: 1194.91 sq.ft. • Balcony Area: 301.61 sq.ft. Built-up Area: 1594.15 sq.ft. • Common Area: 423.85 sq.ft. External Wall & Column Area: 97.63 sq.ft.)



Cluster Plan 4 BHK Unit (4 No.) 4 BHK UNIT



All specifications, design, layout images, conditions are only indicative and some of these can be changed at the discretion of the builder/architect/authority. These are purely conceptual no legal offerings. Applicant/Allotee shall not have any right to raise objection in this regard. The Dimension are rounded of to nearest lnch. 1 sq. mtr. = 10.764 sq. ft., 304.8 mm = 1'-0".

All specifications, design, layout images, conditions are only indicative and some of these can be changed at the discretion of the builder/architect/authority. These are purely conceptual no legal offerings. Applicant/Allotee shall not have any right to raise objection in this regard. The Dimension are rounded of to nearest lnch. 1 sq. mtr. = 10.764 sq. ft., 304.8 mm = 1'-0".

### **Location Map** FORTIS HOSPITAL ENGINEERING SAI AAA SECTOR 61 METRO STATION CITY CENTER METRO STATION SECTOR 52 METRO STATION SECTOR 71 METRO STATION 8. SECTOR 51 NOIDA GOLF COURSE SECTOR 3 SECTOR 1 SECTOR 50 SECTOR 76 METRO STATION 8km Sector 76 metro station 9km Sector 70 11km City Centre 12km Crossings Republik 100 mtrs. $2_{\text{km}}$ 14<sub>km</sub> $5 \, \text{km}$ Map not to scale

